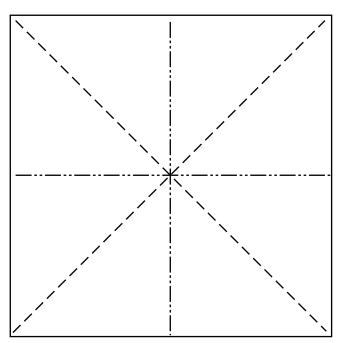
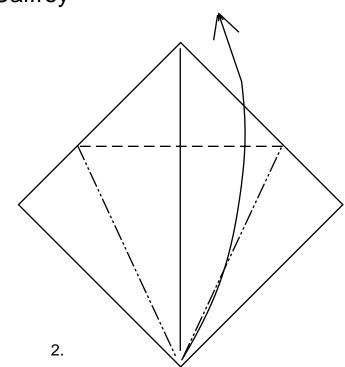
Fire Lizard

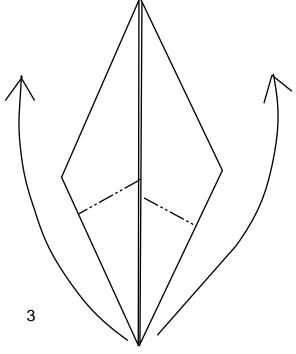
By Perry Bailey Copyright 1997 Inspired by The works of Anne McCaffrey

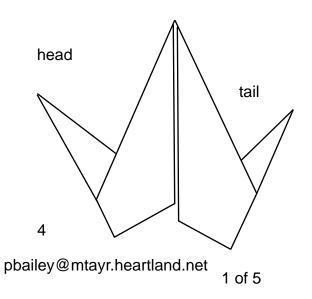


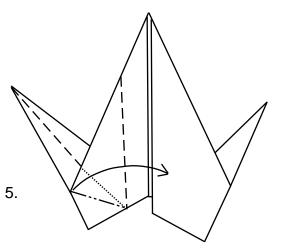
1. Colored side up.



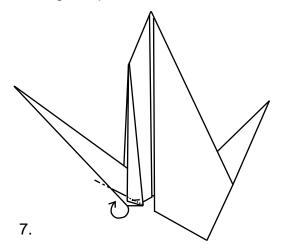
As you can see this model is based on the traditional flapping bird, and yes it will flap its wings!



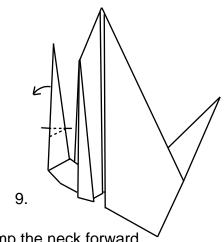




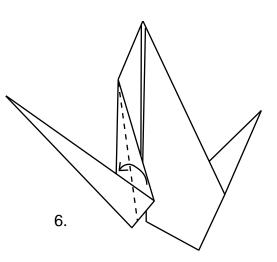
Thin the neck down by folding over the flap to the upper edge of the neck, while at the same time folding back the flap to the point where the center hump meets the edge of the wing. Repeat on the other side.



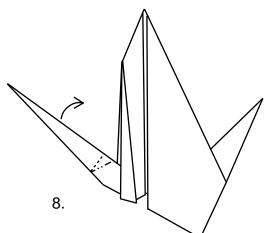
Mountain fold the base of the neck inside of itself with out folding the out side flap that makes up the front leg. Repeat on other side.



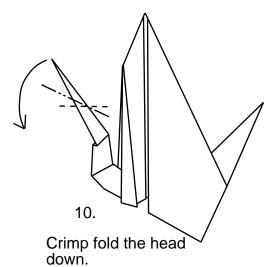
Crimp the neck forward again.



Fold over flaps on both sides to form the front legs.



Crimp the neck \searrow back towards the wings.



2 of 5

